Nantucket Memorial Airport

JET A Gallons sold FY 2018 – FY 2022

	July	Aug	Sep	Oct	Nov	Dec	Jan	Feb	Mar	Apr	May	June	Total
FY 18	384,477.0	359,991.0	156,476.0	68,930.0	37,252.0	28,032	5,751.0	9,210.0	8,783.0	32,660.0	72,878.0	197,662.0	1,362,102.0
FY19	375,956.0	430,235.0	201,124.0	66,758.0	43,835.0	23,409	7,878.0	12,091.0	7,721.0	27,197.0	68,438.0	219,951.0	1,484,593.0
FY 20	407,550.0	435,334.0	200,320.0	75,088.0	27,165.0	40,429	8,916.0	6,802.0	11,897.0	6,451.0	28,600.0	157,699.0	1,406,251.0
FY 21	349,605.0	345,669.0	201,165.0	132,177.0	43,409.0	25,880	16,443.0	13,172.0	17,719.0	24,183.0	114,592.0	402,356.0	1,686,370.0
FY 22	585,269.0	437,520.0	311,230.0										
	67.41%	26.57%	54.71%										

September 2020 – September 2021 UP 54.71%
YTD UP 48.81%

	July	August	September	YTD Total	% Change
2018Jet A	384,477.00	359,991.0	156,476.0	900,944.00	
2019Jet A	375,956.00	430,235.0	201,124.0	1,007,315.00	11.81%
2020 Jet A	407,550.00	435,334.0	200,320.0	1,043,204.00	3.56%
2021 Jet A	349,605.00	345,669.0	201,165.0	896,439.00	-14.07%
2022 Jet A	585,269.00	437,520.0	311,230.0	1,334,019.00	48.81%

Nantucket Memorial Airport

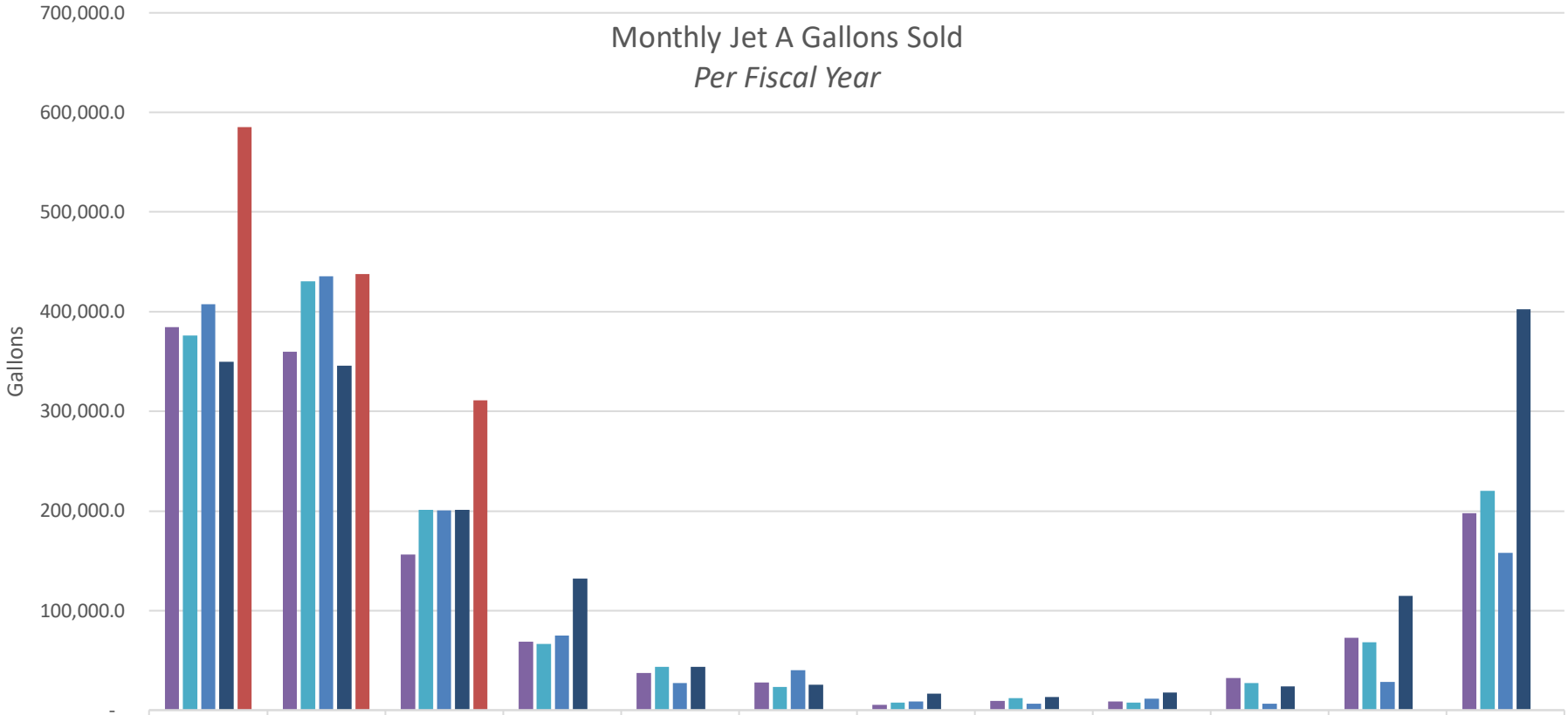

	July	Aug	Sep	Oct	Nov	Dec	Jan	Feb	Mar	Apr	May	June
FY 18	384,477.0	359,991.0	156,476.0	68,930.0	37,252.0	28,032	5,751.0	9,210.0	8,783.0	32,660.0	72,878.0	197,662.0
FY19	375,956.0	430,235.0	201,124.0	66,758.0	43,835.0	23,409	7,878.0	12,091.0	7,721.0	27,197.0	68,438.0	219,951.0
FY 20	407,550.0	435,334.0	200,320.0	75,088.0	27,165.0	40,429	8,916.0	6,802.0	11,897.0	6,451.0	28,600.0	157,699.0
FY 21	349,605.0	345,669.0	201,165.0	132,177.0	43,409.0	25,880	16,443.0	13,172.0	17,719.0	24,183.0	114,592.0	402,356.0
FY 22	585,269.0	437,520.0	311,230.0									

Nantucket Memorial Airport

October vs. October UP 10.17%

Jet A

	July	Aug	Sep	Oct	Nov	Dec	Jan	Feb	Mar	Apr	May	June	Total
FY 18	384,477.0	359,991.0	156,476.0	68,930.0	37,252.0	28,032	5,751.0	9,210.0	8,783.0	32,660.0	72,878.0	197,662.0	1,362,102.0
FY19	375,956.0	430,235.0	201,124.0	66,758.0	43,835.0	23,409	7,878.0	12,091.0	7,721.0	27,197.0	68,438.0	219,951.0	1,484,593.0
FY 20	407,550.0	435,334.0	200,320.0	75,088.0	27,165.0	40,429	8,916.0	6,802.0	11,897.0	6,451.0	28,600.0	157,699.0	1,406,251.0
FY 21	349,605.0	345,669.0	201,165.0	132,177.0	43,409.0	25,880	16,443.0	13,172.0	17,719.0	24,183.0	114,592.0	402,356.0	1,686,370.0
FY 22	585,269.0	437,520.0	311,230.0	145,617.0									1,479,636.0
	67.41%	26.57%	54.71%	10.17%									

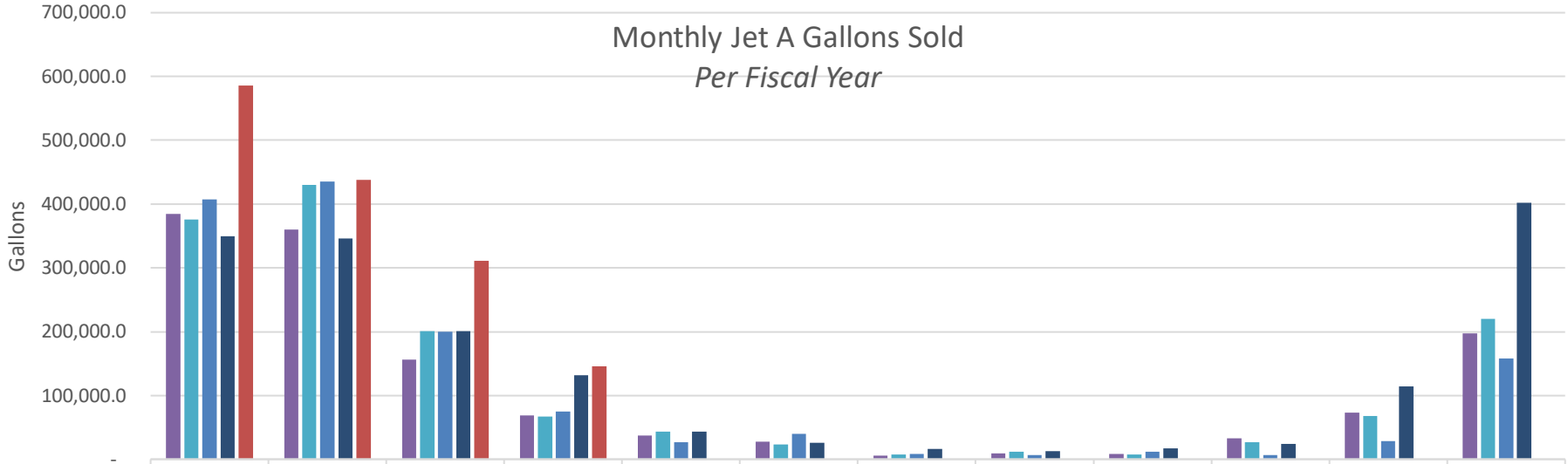

	July	Aug	Sep	Oct	Nov	Dec	Jan	Feb	Mar	Apr	May	June
FY 18	384,477.0	359,991.0	156,476.0	68,930.0	37,252.0	28,032	5,751.0	9,210.0	8,783.0	32,660.0	72,878.0	197,662.0
FY19	375,956.0	430,235.0	201,124.0	66,758.0	43,835.0	23,409	7,878.0	12,091.0	7,721.0	27,197.0	68,438.0	219,951.0
FY 20	407,550.0	435,334.0	200,320.0	75,088.0	27,165.0	40,429	8,916.0	6,802.0	11,897.0	6,451.0	28,600.0	157,699.0
FY 21	349,605.0	345,669.0	201,165.0	132,177.0	43,409.0	25,880	16,443.0	13,172.0	17,719.0	24,183.0	114,592.0	402,356.0
FY 22	585,269.0	437,520.0	311,230.0	145,617.0								

Nantucket Memorial Airport

AvGas (100LL) Gallons Sold FY2018 - FY2022

	July	Aug	Sep	Oct	Nov	Dec	Jan	Feb	Mar	Apr	May	June	Total
FY 2018	19,705.4	21,362.2	13,381.8	9,774.9	5,313.5	4,070.0	2,982.8	2,939.1	3,998.1	6,661.6	11,402.3	15,457.7	117,049.4
FY 2019	21,609.2	24,059.7	14,611.3	10,169.6	7,483.1	6,141.3	4,988.9	3,441.8	5,691.2	6,532.1	11,433.0	15,636.7	131,797.9
FY 2020	21,303.1	21,364.0	15,548.0	8,914.0	8,057.0	7,508.0	4,705.0	4,998.0	3,820.0	4,075.0	2,734.0	8,431.0	111,457.1
FY 2021	13,952.0	16,684.0	14,731.0	9,498.0	6,402.0	4,648.0	4,712.0	4,736.0	6,929.0	6,773.0	10,855.0	17,411.0	117,331.0
FY 2022	21,882.0	18,301.0	16,444.0										
	36.24%	8.84%	10.42%										

September 2020 – September 2021 Up 10.42%
YTD UP 19.88%

	July	August	September	YTD TOTAL	% Change
2018 AvGas	19,705.40	21,362.2	13,381.8	54,449.40	
2019 AvGas	21,609.20	24,059.7	14,611.3	60,280.20	10.71%
2020 AvGas	21,303.10	21,364.0	15,548.0	58,215.10	-3.43%
2021 AvGas	13,952.00	16,684.0	14,731.0	45,367.00	-22.07%
2022 AvGas	21,882.00	18,301.0	16,444.0	56,627.00	19.88%

Nantucket Memorial Airport

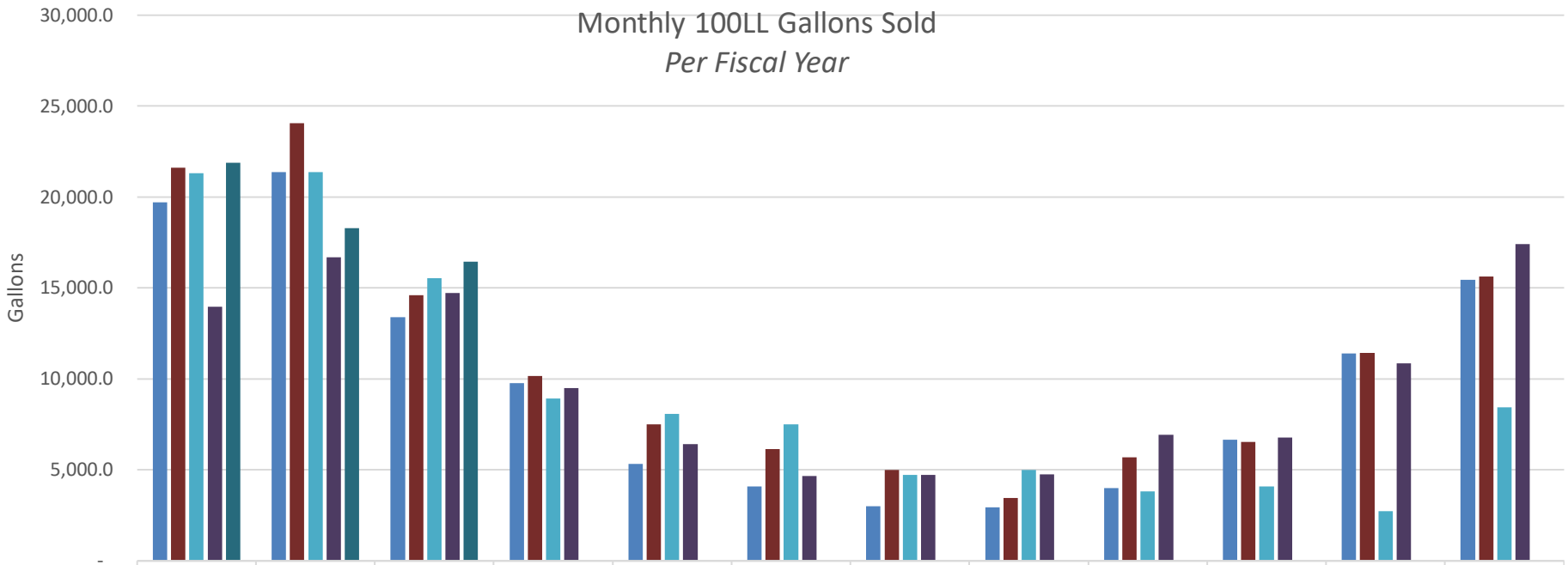

	July	Aug	Sep	Oct	Nov	Dec	Jan	Feb	Mar	Apr	May	June
FY 2018	19,705.4	21,362.2	13,381.8	9,774.9	5,313.5	4,070.0	2,982.8	2,939.1	3,998.1	6,661.6	11,402.3	15,457.7
FY 2019	21,609.2	24,059.7	14,611.3	10,169.6	7,483.1	6,141.3	4,988.9	3,441.8	5,691.2	6,532.1	11,433.0	15,636.7
FY 2020	21,303.1	21,364.0	15,548.0	8,914.0	8,057.0	7,508.0	4,705.0	4,998.0	3,820.0	4,075.0	2,734.0	8,431.0
FY 2021	13,952.0	16,684.0	14,731.0	9,498.0	6,402.0	4,648.0	4,712.0	4,736.0	6,929.0	6,773.0	10,855.0	17,411.0
FY 2022	21,882.0	18,301.0	16,444.0									

Nantucket Memorial Airport

October vs. October UP 8.85%
AVGAS 100LL

July	Aug	Sep	Oct	Nov	Dec	Jan	Feb	Mar	Apr	May	June	Total
19,705.4	21,362.2	13,381.8	9,774.9	5,313.5	4,070.0	2,982.8	2,939.1	3,998.1	6,661.6	11,402.3	15,457.7	117,049.4
21,609.2	24,059.7	14,611.3	10,169.6	7,483.1	6,141.3	4,988.9	3,441.8	5,691.2	6,532.1	11,433.0	15,636.7	131,797.9
21,303.1	21,364.0	15,548.0	8,914.0	8,057.0	7,508.0	4,705.0	4,998.0	3,820.0	4,075.0	2,734.0	8,431.0	111,457.1
13,952.0	16,684.0	14,731.0	9,498.0	6,402.0	4,648.0	4,712.0	4,736.0	6,929.0	6,773.0	10,855.0	17,411.0	117,331.0
21,882.0	18,301.0	16,444.0	10,420.0									67,047.0
36.24%	8.84%	10.42%	8.85%									

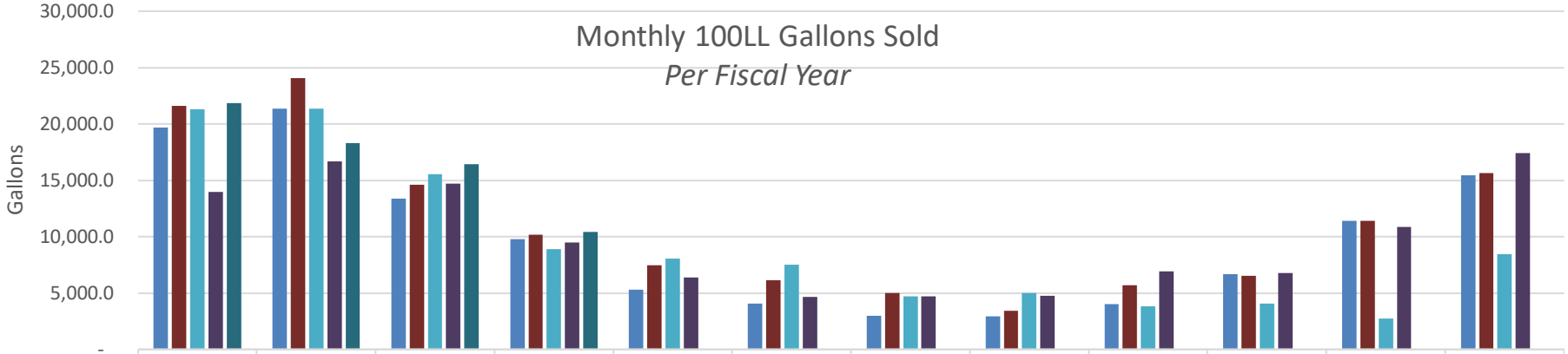

	July	Aug	Sep	Oct	Nov	Dec	Jan	Feb	Mar	Apr	May	June
FY 2018	19,705.4	21,362.2	13,381.8	9,774.9	5,313.5	4,070.0	2,982.8	2,939.1	3,998.1	6,661.6	11,402.3	15,457.7
FY 2019	21,609.2	24,059.7	14,611.3	10,169.6	7,483.1	6,141.3	4,988.9	3,441.8	5,691.2	6,532.1	11,433.0	15,636.7
FY 2020	21,303.1	21,364.0	15,548.0	8,914.0	8,057.0	7,508.0	4,705.0	4,998.0	3,820.0	4,075.0	2,734.0	8,431.0
FY 2021	13,952.0	16,684.0	14,731.0	9,498.0	6,402.0	4,648.0	4,712.0	4,736.0	6,929.0	6,773.0	10,855.0	17,411.0
FY 2022	21,882.0	18,301.0	16,444.0	10,420.0								